SNG5500 / S-Network Global Equity 5500 Index

Index fact sheet as of March 29, 2024

SNG5500 Facts

Ticker Price Return: SNG5500 Total Return: SNG5500T Net Total Return: SNG5500N

> Index Launch February 03, 2021

Base Value 1,712 on August 06, 2019

Index Calculation Every fifteen (15) seconds

Reconstitution Dates Every 3rd Friday of June and December

Rebalancing Dates Every 3rd Friday of March, June, September and December

> Index Rules Available at vettafi.com

Portfolio Characteristics

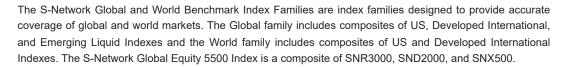
Number of Companies: 5,453

Company Size by Market Capitalization (millions):

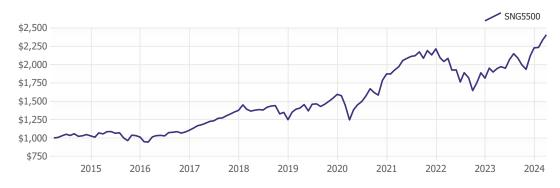
Average:	\$16,002
Median:	\$3,563
Largest:	\$3,126,133
Smallest:	\$14

Performance Data

3 Month:	8.0%
6 Month:	20.4%
YTD:	8.0%
1 Year:	23.6%
Annualized 3 Year:	6.9%
Annualized 5 Year:	11.3%
Annualized 10 Year:	9.2%
Standard Deviation:	15.0%
Sharpe Ratio:	0.63

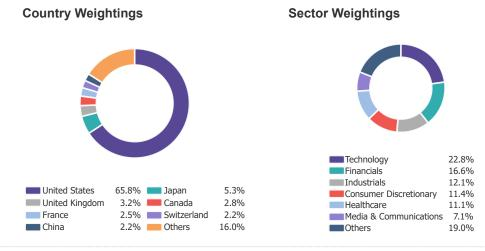


Performance of \$1,000 invested



Top 10 Constituents

Company Name	Sector	Ticker	Index Weight
Microsoft Corporation	Technology	MSFT	4.0%
Apple Inc.	Technology	AAPL	3.4%
NVIDIA Corp.	Technology	NVDA	2.8%
Alphabet Inc.	Media & Communications	GOOGL	2.2%
Amazon.com Inc.	Consumer Discretionary	AMZN	2.1%
Meta Platforms Inc	Media & Communications	META	1.4%
Berkshire Hathaway Inc.	Financials	BRK/B	1.0%
Eli Lilly & Co.	Healthcare	LLY	0.9%
Broadcom Inc	Technology	AVGO	0.8%
Taiwan Semiconductor Manufacturing Co.	Technology	2330 TT	0.7%
		Total:	19.2%



VettaFi, a data, analytics, and thought leadership company, is transforming financial services from an industry to a community — one relationship at a time. In addition to providing interactive online tools and research, VettaFi offers asset managers an array of indexing and digital distribution solutions to innovate and scale their businesses. With billions in assets benchmarked to its indices – and more than 200 customers globally – asset managers look to VettaFi for benchmarks and best-in-class index solutions. VettaFi owns and administers S-Network Global indexes.

It is not possible to invest directly in an index. Index performance does not reflect the deduction of any fees or expenses. VettaFi does not sponsor, endorse, sell, or promote any investment product linked to or based on the S-Network Global Equity 5500 Index. Performance is provided on a total-return basis. Correlation is based on monthly data over the trailing 120 month period. Percentage of positive months, standard deviation, value of \$1,000, and Sharpe ratio comparisons are based on monthly data over the trailing 120 month period. The S-Network Global Equity 5500 Index is the exclusive property of VettaFi, which shall have no liability for any errors or omissions in calculating the Index.

VettaFi

ابد وا و برا