VFEM / VettaFi Emerging Markets Index

Index fact sheet as of March 29, 2024

VFEM Facts

Ticker Price Return: VFEM Total Return: VFEMG Net Total Return: VFEMN

> Index Launch November 29, 2023

Base Value 1,000 on December 15, 2000

Index Calculation Every fifteen (15) seconds

Reconstitution Dates Every 3rd Friday of March and September

Rebalancing Dates Every 3rd Friday of March, June, September and December

> Index Rules Available at vettafi.com

Portfolio Characteristics

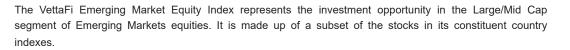
Number of Companies: 1,255

Company Size by Market Capitalization (millions):

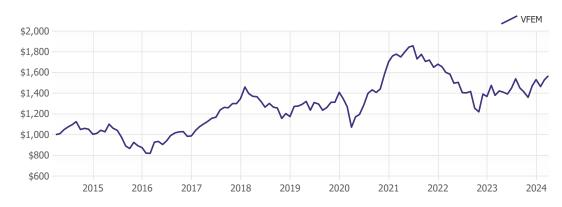
\$12,749
\$6,476
\$631,215
\$186

Performance Data

3 Month:	2.4%
6 Month:	10.9%
YTD:	2.4%
1 Year:	10.3%
Annualized 3 Year:	-3.6%
Annualized 5 Year:	4.0%
Annualized 10 Year:	4.6%
Standard Deviation:	16.9%
Sharpe Ratio:	0.32



Performance of \$1,000 invested



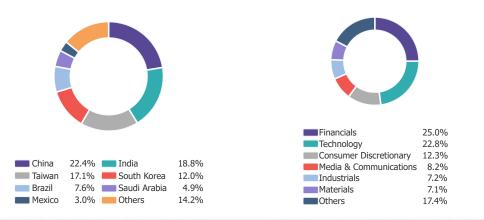
Top 10 Constituents

Sector	Ticker	Index Weight
Technology	2330 TT	7.5%
Technology	005930 KS	4.3%
Media & Communications	700 HK	3.1%
Consumer Discretionary	BABA	2.0%
Energy	RELIANCE IN	1.6%
Financials	HDFCBANK IN	1.3%
Consumer Discretionary	PDD	0.9%
Technology	000660 KS	0.9%
Consumer Discretionary	MELI	0.9%
Financials	ICICIBANK IN	0.9%
	Technology Technology Media & Communications Consumer Discretionary Energy Financials Consumer Discretionary Technology Consumer Discretionary	Technology2330 TTTechnology005930 KSMedia & Communications700 HKConsumer DiscretionaryBABAEnergyRELIANCE INFinancialsHDFCBANK INConsumer DiscretionaryPDDTechnology000660 KSConsumer DiscretionaryMELIFinancialsICICIBANK





Total:



VettaFi, a data, analytics, and thought leadership company, is transforming financial services from an industry to a community — one relationship at a time. In addition to providing interactive online tools and research, VettaFi offers asset managers an array of indexing and digital distribution solutions to innovate and scale their businesses. With billions in assets benchmarked to its indices - and more than 200 customers globally - asset managers look to VettaFi for benchmarks and best-in-class index solutions.

It is not possible to invest directly in an index. Index performance does not reflect the deduction of any fees or expenses. VettaFi does not sponsor, endorse, sell, or promote any investment product linked to or based on the VettaFi Emerging Markets Index. Performance is provided on a total-return basis. Correlation is based on monthly data over the trailing 120 month period. Percentage of positive months, standard deviation, value of \$1,000, and Sharpe ratio comparisons are based on monthly data over the trailing 120

VettaFi

ارد ما م در

23.4%