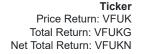
### VFUK / VettaFi United Kingdom Large/Mid Cap Index

Index fact sheet as of March 29, 2024

#### **VFUK Facts**

The VettaFi United Kingdom Large/Mid Cap index represents the UK Large and Mid Cap Market.

## Performance of \$1,000 invested



Index Launch October 02, 2023

Base Value 1,000 on December 15, 2000

Index Calculation Every fifteen (15) seconds

Reconstitution Dates Every 3rd Friday of March and September

Rebalancing Dates Every 3rd Friday of March, June, September and December

> Index Rules Available at vettafi.com

## Portfolio Characteristics

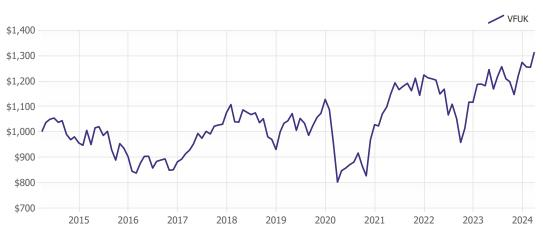
Number of Companies: 85

Company Size by Market Capitalization (millions):

Average	\$29.886
Average:	<b>⊅</b> ∠9,000
Median:	\$13,784
Largest:	\$215,622
Smallest:	\$1,075

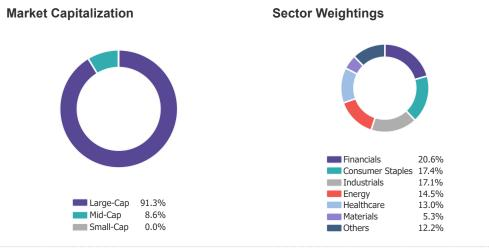
### **Performance Data**

3 Month:	3.2%
6 Month:	9.7%
YTD:	3.2%
1 Year:	11.2%
Annualized 3 Year:	6.2%
Annualized 5 Year:	4.7%
Annualized 10 Year:	2.8%
Standard Deviation:	16.0%
Sharpe Ratio:	0.22



# **Top 10 Constituents**

Company Name	Sector	Ticker	Index Weight
Shell PLC	Energy	SHELL NA	9.1%
AstraZeneca PLC	Healthcare	AZN LN	8.6%
HSBC Holdings PLC	Financials	HSBA LN	6.3%
Unilever PLC	Consumer Staples	ULVR LN	5.3%
BP PLC	Energy	BP/ LN	4.4%
GSK plc	Healthcare	GSK LN	3.5%
RELX PLC	Industrials	REL LN	3.5%
Diageo PLC	Consumer Staples	DGE LN	3.5%
Rio Tinto PLC	Materials	RIO LN	2.8%
BAE Systems PLC	Industrials	BA/ LN	2.2%
		Total:	49.2%



VettaFi, a data, analytics, and thought leadership company, is transforming financial services from an industry to a community — one relationship at a time. In addition to providing interactive online tools and research, VettaFi offers asset managers an array of indexing and digital distribution solutions to innovate and scale their businesses. With billions in assets benchmarked to its indices – and more than 200 customers globally – asset managers look to VettaFi for benchmarks and best-in-class index solutions.

It is not possible to invest directly in an index. Index performance does not reflect the deduction of any fees or expenses. VettaFi does not sponsor, endorse, sell, or promote any investment product linked to or based on the VettaFi United Kingdom Large/Mid Cap Index. Performance is provided on a total-return basis. Correlation is based on monthly data over the trailing 120 month period. Percentage of positive months, standard deviation, value of \$1,000, and Sharpe ratio comparisons are based on monthly data over the trailing 120 month period. The VettaFi United Kingdom Large/Mid Cap Index is the exclusive property of VettaFi, which shall have no liability for any errors or omissions in calculating the Index.

**VettaFi**