

### CCAB / VettaFi Canadian Council for Indigenous Business PAIR Index

Index fact sheet as of August 30, 2024

#### **CCAB** Facts

Ticker Price Return: CPAR Total Return: CPART Net Total Return: CPARN

> Index Launch December 28, 2023

Base Value 1,000 on September 20, 2013

Index Calculation Every fifteen (15) seconds

Reconstitution Dates Every 3rd Friday of March and September

**Rebalancing Dates** Every 3rd Friday of March, June, September and December

> Index Rules Available at vettafi.com

## Portfolio Characteristics

Number of Companies: 64 U.S. Companies: 14 Non-U.S. Companies: 50

Company Size by Market Capitalization (millions):

Average:	\$30,866
Median:	\$13,230
Largest:	\$214,192
Smallest:	\$102
Annualized Return:	7.22%
Annualized Volatility:	20.39%
Information Ratio	0.35
	0100

Performance data includes back-test results prior to December 28, 2023

The VettaFi Canadian Council for Aboriginal Business Index is a modified Market Cap Weighted Index of companies who have Committed to continual improvement in Indigenous relations and to working across cultures. Companies with higher levels of commitment are given higher weight multipliers in the index.

## The Case for CCAB

Progressive Aboriginal Relations (PAR) companies are large corporations, small and medium-sized enterprises as well as Indigenous businesses, and range from industries in oil and gas to food and facilities management to financial services, IT and more. Companies promote their level with a PAR logo signaling to communities that they are good business partners, great places to work and are committed to prosperity in Indigenous communities.

### Performance of \$1,000 invested



### **Performance Data**

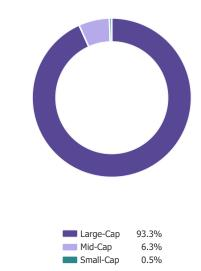
					Annualized			
	3 Month	6 Month	YTD	1 Year	3 Year	5 Year	10 Year	
Total Return	6.9%	8.5%	12.1%	19.2%	17.5%	16.0%	7.0%	
Net Total Return	6.8%	8.0%	11.5%	18.3%	16.7%	15.2%	6.2%	
Price Return	6.2%	6.7%	9.8%	15.7%	14.1%	12.7%	4.0%	



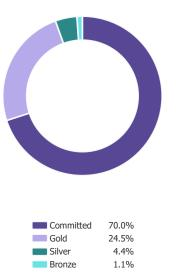


Company Name	Index Weight
BANK OF NOVA SCOTIA	6.84%
BANK OF MONTREAL	6.76%
SUNCOR ENERGY INC.	5.81%
ACCENTURE PLC	5.60%
STARBUCKS CORPORATION	5.45%
HITACHI LTD.	5.26%
UBER TECHNOLOGIES INC	4.77%
ABB LIMITED	4.67%
AON PLC	4.12%
SCHLUMBERGER LIMITED	3.50%
TOTAL	52.77%

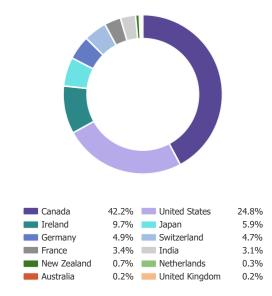
#### **Market Capitalization**



## **Category Weightings**



## **Country Weightings**



# About VettaFi

VettaFi, a data, analytics, and thought leadership company, is transforming financial services from an industry to a community one relationship at a time. In addition to providing interactive online tools and research, VettaFi offers asset managers an array of indexing and digital distribution solutions to innovate and scale their businesses. With billions in assets benchmarked to its indices and more than 200 customers globally asset managers look to VettaFi for benchmarks and best-in-class index solutions.

It is not possible to invest directly in an index. Index performance does not reflect the deduction of any fees or expenses. VettaFi does not sponsor, endorse, sell, or promote any investment product linked to or based on the VettaFi Canadian Council for Indigenous Business PAIR Index. Performance is provided on a total-return basis. Historical performance illustrations in the indices may be based on a back-test calculation. Past performance of an index is not a guarantee of future results. The VettaFi Canadian Council for Indigenous Business PAIR Index is not a guarantee of future results. The VettaFi Canadian Council for Indigenous Business PAIR Index is not a guarantee of future results. The VettaFi Canadian Council for Indigenous Business PAIR Index is the exclusive property of VettaFi, which shall have no liability for any errors or omissions in calculating the Index.



ABORIGINAL BUSINESS

