SNE500 / S-Network Developed Europe 500 Index

Index fact sheet as of March 29, 2024

SNE500 Facts

Ticker Price Return: SNE500 Total Return: SNE500T Net Total Return: SNE500NT

> Index Launch May 08, 2014

Base Value 1,004.12 on December 31, 1999

Index Calculation Every fifteen (15) seconds

Reconstitution Dates Every 3rd Friday of June and December

Rebalancing Dates Every 3rd Friday of March, June, September and December

> Index Rules Available at vettafi.com

Portfolio Characteristics

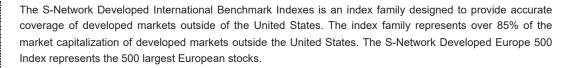
Number of Companies: 497

Company Size by Market Capitalization (millions):

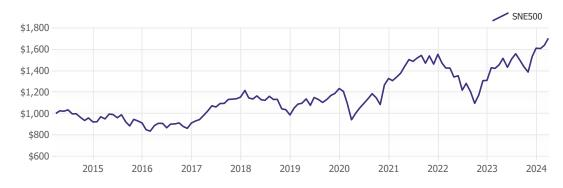
Average:	\$28,950
Median:	\$12,492
Largest:	\$451,459
Smallest:	\$1,075

Performance Data

3 Month:	5.8%
6 Month:	18.4%
YTD:	5.8%
1 Year:	16.9%
Annualized 3 Year:	7.3%
Annualized 5 Year:	9.2%
Annualized 10 Year:	5.5%
Standard Deviation: Sharpe Ratio:	16.4% 0.38

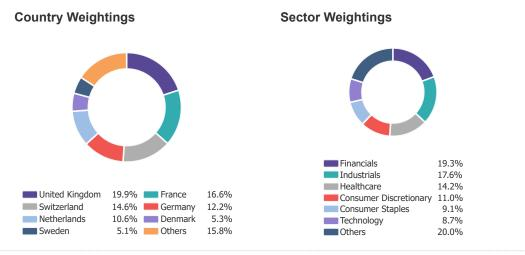


Performance of \$1,000 invested



Top 10 Constituents

Company Name	Sector	Ticker	Weight
Novo Nordisk A/S	Healthcare	NOVOB DC	3.6%
ASML Holding N.V.	Technology	ASML NA	3.4%
Nestle SA	Consumer Staples	NESN SW	2.4%
LVMH Moet Hennessy Vuitton SE	Consumer Discretionary	MC FP	2.0%
Shell PLC	Energy	SHELL NA	1.9%
SAP SE	Technology	SAP GR	1.8%
AstraZeneca PLC	Healthcare	AZN LN	1.8%
Novartis AG	Healthcare	NOVN SW	1.7%
Roche Holdings AG	Healthcare	ROG SW	1.6%
TotalEnergies SE	Energy	TTE FP	1.3%
		Total:	21.4%



VettaFi, a data, analytics, and thought leadership company, is transforming financial services from an industry to a community — one relationship at a time. In addition to providing interactive online tools and research, VettaFi offers asset managers an array of indexing and digital distribution solutions to innovate and scale their businesses. With billions in assets benchmarked to its indices – and more than 200 customers globally – asset managers look to VettaFi for benchmarks and best-in-class index solutions. VettaFi owns and administers S-Network Global indexes.

It is not possible to invest directly in an index. Index performance does not reflect the deduction of any fees or expenses. VettaFi does not sponsor, endorse, sell, or promote any investment product linked to or based on the S-Network Developed Europe 500 Index. Performance is provided on a total-return basis. Correlation is based on monthly data over the trailing 120 month period. Percentage of positive months, standard deviation, value of \$1,000, and Sharpe ratio comparisons are based on monthly data over the trailing 120 month period. The S-Network Developed Europe 500 Index is the exclusive property of VettaFi, which shall have no liability for any errors or omissions in calculating the Index.



Index