CEFBLX / S-NETWORK CEF BANK LOAN/LIMITED DURATION INDEX

Index fact sheet as of March 28, 2024

CEFBLX Facts

Ticker Price Return: CEFBLX Total Return: CEFBLXTR Net Total Return: CEFBLXNTR

> Index Launch January 13, 2014

Base Value 1,000 on December 31, 2008

Index Calculation Every fifteen (15) seconds

Reconstitution Dates The last business day of June and December

Rebalancing Dates The last business day of March, June, September and December

> Index Rules Available at vettafi.com

Portfolio Characteristics

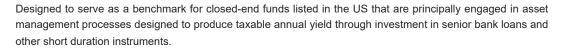
Number of Companies: 25

Company Size by Market Capitalization (millions):

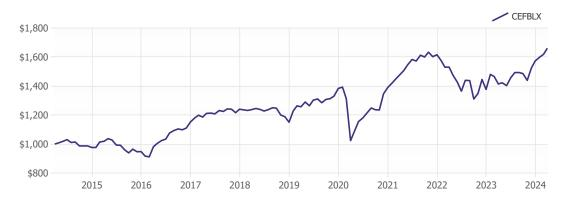
Average:	\$455
Median:	\$432
Largest:	\$1,170
Smallest:	\$120

Performance Data

3 Month:	5.6%
6 Month:	11.7%
YTD:	5.6%
1 Year:	17.4%
Annualized 3 Year:	4.0%
Annualized 5 Year:	5.7%
Annualized 10 Year:	5.2%
Standard Deviation:	12.2%
Sharpe Ratio:	0.44



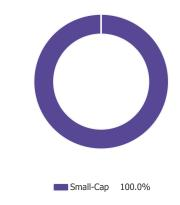
Performance of \$1,000 invested



Top 10 Constituents

Company Name	Sector	Ticker	Index Weight
Nuveen Floating Rate Income Fund		JFR	8.4%
Eaton Vance Limited Duration Income Fund		EVV	7.9%
Nuveen Credit Strategies Income Fund		JQC	7.8%
Highland Income Fund		HFRO	6.7%
Western Asset Emerging Markets Debt Fund		EMD	5.7%
Invesco Senior Income Trust		VVR	5.4%
PGIM Global High Yield Fund Inc.		GHY	4.9%
PIMCO Income Strategy Fund II		PFN	4.8%
Blackrock Floating Rate Income		FRA	4.4%
Blackrock Debt Str		DSU	4.4%
		Total:	60.4%





VettaFi, a data, analytics, and thought leadership company, is transforming financial services from an industry to a community — one relationship at a time. In addition to providing interactive online tools and research, VettaFi offers asset managers an array of indexing and digital distribution solutions to innovate and scale their businesses. With billions in assets benchmarked to its indices – and more than 200 customers globally – asset managers look to VettaFi for benchmarks and best-in-class index solutions. VettaFi owns and administers S-Network Global indexes.

It is not possible to invest directly in an index. Index performance does not reflect the deduction of any fees or expenses. VettaFi does not sponsor, endorse, sell, or promote any investment product linked to or based on the S-NETWORK CEF BANK LOAN/LIMITED DURATION INDEX. Performance is provided on a total-return basis. Correlation is based on monthly data over the trailing 120 month period. Percentage of positive months, standard deviation, value of \$1,000, and Sharpe ratio comparisons are based on monthly data over the trailing 120 month period. The S-NETWORK CEF BANK LOAN/LIMITED DURATION INDEX is the exclusive property of VettaFi, which shall have no liability for any errors or omissions in calculating the Index.

