VFKR / VettaFi South Korea Large/Mid Cap Index

Index fact sheet as of March 29, 2024

VFKR Facts

Ticker Price Return: VFKR Total Return: VFKRG Net Total Return: VFKRN

> Index Launch November 29, 2023

Base Value 1,000 on December 15, 2000

Index Calculation Every fifteen (15) seconds

Reconstitution Dates Every 3rd Friday of March and September

Rebalancing Dates Every 3rd Friday of March, June, September and December

> Index Rules Available at vettafi.com

Portfolio Characteristics

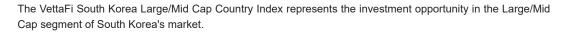
Number of Companies: 109

Company Size by Market Capitalization (millions):

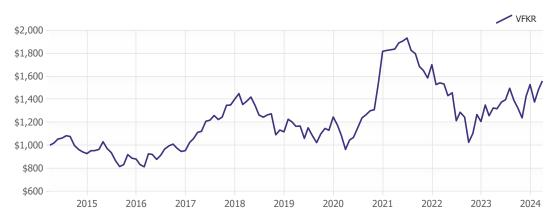
Average:	\$12,598
Median:	\$5,522
Largest:	\$365,393
Smallest:	\$2,000

Performance Data

3 Month:	2.1%
6 Month:	17.6%
YTD:	2.1%
1 Year:	17.8%
Annualized 3 Year:	-5.3%
Annualized 5 Year:	6.0%
Annualized 10 Year:	4.5%
Standard Deviation:	22.5%
Sharpe Ratio:	0.29

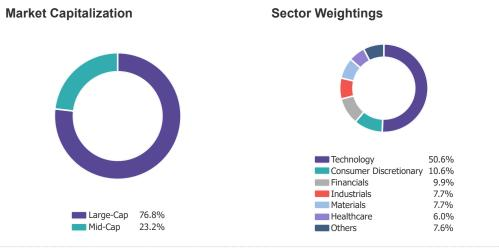


Performance of \$1,000 invested



Top 10 Constituents

Company Name	Sector	Ticker	Weight
Samsung Electronics Co Ltd.	Technology	005930 KS	34.8%
SK Hynix Inc.	Technology	000660 KS	7.6%
Hyundai Motor Co.	Consumer Discretionary	005380 KS	3.1%
Celltrion Inc	Healthcare	068270 KS	2.4%
POSCO Holdings Inc.	Materials	005490 KS	2.3%
Coupang Inc.	Consumer Discretionary	CPNG	2.1%
Kia Corp.	Consumer Discretionary	000270 KS	2.0%
KB Financial Group Inc.	Financials	105560 KS	2.0%
Samsung SDI Co Ltd.	Technology	006400 KS	2.0%
NAVER Corp.	Media & Communications	035420 KS	2.0%
		Total:	60.4%



VettaFi, a data, analytics, and thought leadership company, is transforming financial services from an industry to a community — one relationship at a time. In addition to providing interactive online tools and research, VettaFi offers asset managers an array of indexing and digital distribution solutions to innovate and scale their businesses. With billions in assets benchmarked to its indices - and more than 200 customers globally - asset managers look to VettaFi for benchmarks and best-in-class index solutions.

It is not possible to invest directly in an index. Index performance does not reflect the deduction of any fees or expenses. VettaFi does not sponsor, endorse, sell, or promote any investment product linked to or based on the VettaFi South Korea Large/Mid Cap Index. Performance is provided on a total-return basis. Correlation is based on monthly data over the trailing 120 month period. Percentage of positive months, standard deviation, value of \$1,000, and Sharpe ratio comparisons are based on monthly data over the trailing 120 month period. The VettaFi South Korea Large/Mid Cap Index is the exclusive property of VettaFi, which shall have no liability for any errors or omissions in calculating the Index.



Indov