VFTH / VettaFi Thailand Large/Mid Cap Index

Index fact sheet as of March 29, 2024

VFTH Facts

Ticker Price Return: VFTH Total Return: VFTHG Net Total Return: VFTHN

> Index Launch November 29, 2023

Base Value 1,000 on December 15, 2000

Index Calculation Every fifteen (15) seconds

Reconstitution Dates Every 3rd Friday of March and September

Rebalancing Dates Every 3rd Friday of March, June, September and December

> Index Rules Available at vettafi.com

Portfolio Characteristics

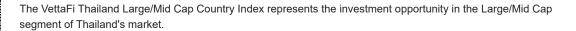
Number of Companies: 37

Company Size by Market Capitalization (millions):

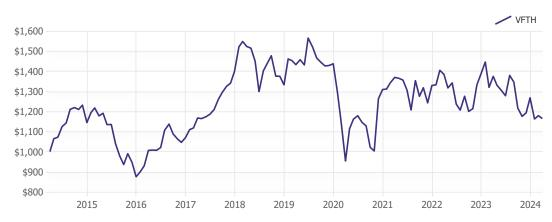
Average:	\$7,921
Median:	\$4,878
Largest:	\$26,616
Smallest:	\$2,262

Performance Data

3 Month:	-8.1%
6 Month:	-4.3%
YTD:	-8.1%
1 Year:	-15.2%
Annualized 3 Year:	-5.3%
Annualized 5 Year:	-4.0%
Annualized 10 Year:	1.5%
Standard Deviation:	19.9%
Sharpe Ratio:	0.15



Performance of \$1,000 invested

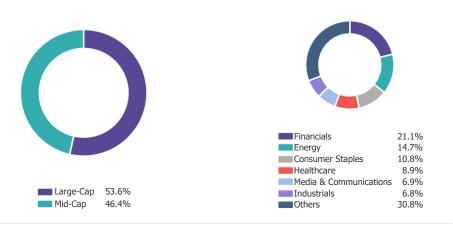


Top 10 Constituents

Company Name	Sector	Ticker	Weight
CP All Public Co Ltd.	Consumer Staples	CPALL TB	9.3%
PTT Public Co Ltd.	Energy	PTT TB	8.7%
Delta Electronics Thailand Public Co Ltd	Technology	DELTA TB	6.3%
Bangkok Dusit Medical Services Public Co	Healthcare	BDMS TB	6.1%
SCB X Public Co Ltd.	Financials	SCB TB	5.5%
Kasikornbank Public Co Ltd.	Financials	KBANK TB	5.5%
Airports of Thailand Public Co Ltd.	Industrials	AOT TB	5.3%
Bangkok Bank Public Co Ltd.	Financials	BBL TB	4.9%
Gulf Energy Development Ltd	Utilities	GULF TB	4.3%
Advanced Info Service Public Co Ltd.	Media & Communications	ADVANC TB	4.2%
		Total:	60.0%

Market Capitalization





VettaFi, a data, analytics, and thought leadership company, is transforming financial services from an industry to a community — one relationship at a time. In addition to providing interactive online tools and research, VettaFi offers asset managers an array of indexing and digital distribution solutions to innovate and scale their businesses. With billions in assets benchmarked to its indices - and more than 200 customers globally - asset managers look to VettaFi for benchmarks and best-in-class index solutions.

It is not possible to invest directly in an index. Index performance does not reflect the deduction of any fees or expenses. VettaFi does not sponsor, endorse, sell, or promote any investment product linked to or based on the VettaFi Thailand Large/Mid Cap Index. Performance is provided on a total-return basis. Correlation is based on monthly data over the trailing 120 month period. Percentage of positive months, standard deviation, value of \$1,000, and Sharpe ratio comparisons are based on monthly data over the trailing 120 month period. The VettaFi Thailand Large/Mid Cap Index is the exclusive property of VettaFi, which shall have no liability for any errors or omissions in calculating the Index.



Index