#### SNX1000 Facts

#### Ticker

Price Return: SNX1000 Total Return: SNX1000T Net Total Return: SNX1000NT

> Index Launch February 29, 2016

Base Value 1,000 on December 31, 1999

Index Calculation Every fifteen (15) seconds

Reconstitution Dates Every 3rd Friday of June and December

Rebalancing Dates Every 3rd Friday of March, June, September and December

Index Rules
Available at vettafi.com

# Portfolio Characteristics

Number of Companies: 1,001

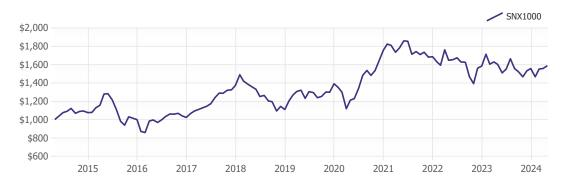
Company Size by Market Capitalization (millions):

Average: \$13,078 Median: \$6,744 Largest: \$418,697 Smallest: \$98

### **Performance Data**

3 Month: 8.3% 8.3% 6 Month: 2.0% YTD: 1 Year: -0.9% Annualized 3 Year: -3.8% Annualized 5 Year: 3.8% Annualized 10 Year: 4.7% Standard Deviation: 17.9% Sharpe Ratio: 0.32 The S-Network Developed International Benchmark Indexes are a series of benchmark indexes designed to provide accurate coverage of publicly listed US stocks that represent over 85% of the market capitalization of developed markets outside the United States weighted based on float market capitalization. The S-Network Emerging Markets represents the 1000 largest Emerging stocks.

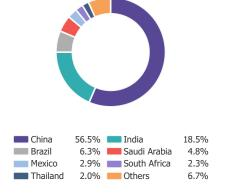
## Performance of \$1,000 invested

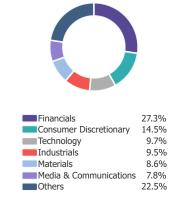


### **Top 10 Constituents**

Company Name	Sector	Ticker	Index Weight
Tencent Holdings Ltd.	Media & Communications	700 HK	3.6%
Alibaba Group Holding Ltd.	Consumer Discretionary	BABA	2.1%
PDD Holdings Inc.	Consumer Discretionary	PDD	2.0%
HDFC Bank Ltd.	Financials	HDB	1.9%
Reliance Industries Ltd.	Energy	RELIANCE IN	1.6%
Kweichow Moutai Co Ltd.	Consumer Staples	600519 CH	1.4%
ICICI Bank Ltd.	Financials	IBN	1.2%
AL Rajhi Banking & Investment Corp	Financials	1120 AB	1.1%
Ping An Insurance (Group) Company of	Financials	601318 CH	1.0%
Contemporary Amperex Technology Co Ltd.	Technology	300750 CH	1.0%
		Total:	16.8%

# Country Weightings Sector Weightings





VettaFi, a data, analytics, and thought leadership company, is transforming financial services from an industry to a community — one relationship at a time. In addition to providing interactive online tools and research, VettaFi offers asset managers an array of indexing and digital distribution solutions to innovate and scale their businesses. With billions in assets benchmarked to its indices – and more than 200 customers globally – asset managers look to VettaFi for benchmarks and best-in-class index solutions. VetttaFi owns and administers S-Network Global indexes.

It is not possible to invest directly in an index. Index performance does not reflect the deduction of any fees or expenses. VettaFi does not sponsor, endorse, sell, or promote any investment product linked to or based on the S-Network Emerging Markets Composite 1000 Index. Performance is provided on a total-return basis. Correlation is based on monthly data over the trailing 120 month period. Percentage of positive months, standard deviation, value of \$1,000, and Sharpe ratio comparisons are based on monthly data over the trailing 120 month period. The S-Network Emerging Markets Composite 1000 Index is the exclusive property of VettaFi, which shall have no liability for any errors or omissions in calculating the Index.