#### SNCETF / S-Network Composite ETF 1000 Index

Index fact sheet as of April 30, 2024

### **SNCETF Facts**

Ticker Price Return: SNCETF Total Return: SNCETFT Net Total Return: SNCETFN

> Index Launch May 12, 2017

**Base Value** 1,000 on December 31, 2009

**Index Calculation** Every fifteen (15) seconds

**Reconstitution Dates** Every 3rd Friday of June and December

**Rebalancing Dates** Every 3rd Friday of March, June, September and December

> Index Rules Available at vettafi.com

### Portfolio Characteristics

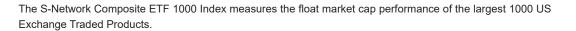
Number of Companies: 1,000

Company Size by Market Capitalization (millions):

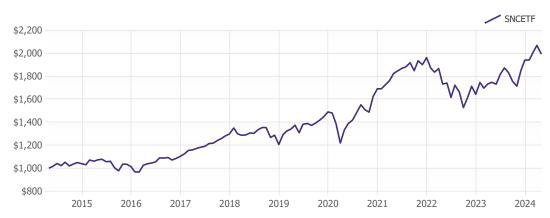
Average:	\$8.219
Median:	\$1,572
Largest:	\$492,709
Smallest:	\$40

### **Performance Data**

3 Month:	2.6%
6 Month:	16.3%
YTD:	2.7%
1 Year:	14.0%
Annualized 3 Year:	3.0%
Annualized 5 Year:	7.7%
Annualized 10 Year:	7.1%
Standard Deviation:	12.5%
Sharpe Ratio:	0.57



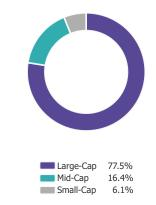
# Performance of \$1,000 invested



## **Top 10 Constituents**

Company Name	Sector	Ticker	Index Weight
Spdr S&P 500 Etf Trust		SPY	6.0%
CORE S&P500 ETF		IVV	5.4%
S&P 500 ETF SHS		VOO	5.0%
TOTAL STK MKT		VTI	4.5%
Invesco Qqq Trust		QQQ	3.0%
VANGUARD FTSE DEVELOPED MKTS ETF		VEA	1.5%
GROWTH ETF		VUG	1.4%
CORE MSCI EAFE		IEFA	1.4%
VALUE ETF		VTV	1.3%
TOTAL BND MRKT		BND	1.2%
		Total:	30.7%





VettaFi, a data, analytics, and thought leadership company, is transforming financial services from an industry to a community — one relationship at a time. In addition to providing interactive online tools and research, VettaFi offers asset managers an array of indexing and digital distribution solutions to innovate and scale their businesses. With billions in assets benchmarked to its indices - and more than 200 customers globally - asset managers look to VettaFi for benchmarks and best-in-class index solutions. VettaFi owns and administers S-Network Global indexes.

It is not possible to invest directly in an index. Index performance does not reflect the deduction of any fees or expenses. VettaFi does not sponsor, endorse, sell, or promote any investment product linked to or based on the S-Network Composite ETF 1000 Index. Performance is provided on a total-return basis. Correlation is based on monthly data over the trailing 120 month period. Percentage of positive months, standard deviation, value of \$1,000, and Sharpe ratio comparisons are based on monthly data over the trailing 120 month period. The S-Network Composite ETF 1000 Index is the exclusive property of VettaFi, which shall have no liability for any errors or omissions in calculating the Index.

