Index fact sheet as of April 30, 2024

VFBE Facts

Ticke

Price Return: VFBE Total Return: VFBEG Net Total Return: VFBEN

> Index Launch October 02, 2023

Base Value 1,000 on December 15, 2000

Index Calculation Every fifteen (15) seconds

Reconstitution Dates Every 3rd Friday of March and September

Rebalancing Dates Every 3rd Friday of March, June, September and December

Index Rules
Available at vettafi.com

Portfolio Characteristics

Number of Companies: 18

Company Size by Market Capitalization (millions):

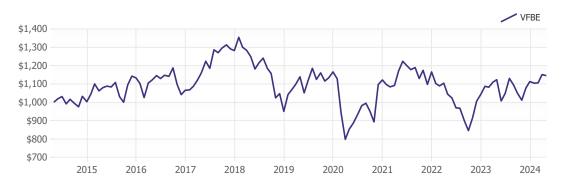
Average: \$15,830 Median: \$8,157 Largest: \$104,317 Smallest: \$3,734

Performance Data

3 Month: 3.7% 13.2% 6 Month: 2.9% YTD: 1 Year: 2.0% Annualized 3 Year: -0.7% Annualized 5 Year: 0.1% Annualized 10 Year: 1.4% 18.7% Standard Deviation: Sharpe Ratio: 0.13

The VettaFi Developed World Equity Index Family is an index family designed to provide accurate coverage of developed markets. The regional indexes are a composite of their constituent country indexes. The index family is float-market cap weighted and targets each of its countries large midcap market cap space. The VettaFi Belgium Large/Mid Cap Index represents the large- and mid-capitalization Belgium stocks.

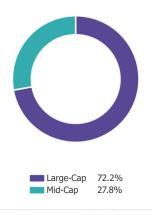
Performance of \$1,000 invested



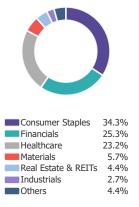
Top 10 Constituents

Company Name	Sector	Ticker	Index Weight
Anheuser-Busch InBev N.V./S.A.	Consumer Staples	ABI BB	30.7%
Argenx SE	Healthcare	ARGX BB	13.4%
KBC Group NV	Financials	KBC BB	11.6%
UCB SA	Healthcare	UCB BB	9.7%
Ageas SA/NV	Financials	AGS BB	4.2%
Specialty Holdco Belgium B.V	Materials	SYENS BB	4.1%
Groupe Bruxelles Lambert SA	Financials	GBLB BB	4.0%
Warehouses De Pauw N.V.	Real Estate & REITs	WDP BB	2.8%
Umicore S.A.	Industrials	UMI BB	2.7%
D'Ieteren Group	Consumer Discretionary	DIE BB	2.7%
		Total:	86.0%

Market Capitalization



Sector Weightings



VettaFi, a data, analytics, and thought leadership company, is transforming financial services from an industry to a community — one relationship at a time. In addition to providing interactive online tools and research, VettaFi offers asset managers an array of indexing and digital distribution solutions to innovate and scale their businesses. With billions in assets benchmarked to its indices — and more than 200 customers globally — asset managers look to VettaFi for benchmarks and best-in-class index solutions.

It is not possible to invest directly in an index. Index performance does not reflect the deduction of any fees or expenses. VettaFi does not sponsor, endorse, sell, or promote any investment product linked to or based on the VettaFi Belgium Large/Mid Cap Index. Performance is provided on a total-return basis. Correlation is based on monthly data over the trailing 120 month period. Percentage of positive months, standard deviation, value of \$1,000, and Sharpe ratio comparisons are based on monthly data over the trailing 120 month period. The VettaFi Belgium Large/Mid Cap Index is the exclusive property of VettaFi, which shall have no liability for any errors or omissions in calculating the Index.