RVEXL / S-Network Natural Resources US Extra Liquid Index

Index fact sheet as of April 30, 2024

RVEXL Facts

Ticker Price Return: RVEXL Total Return: RVEXLTG Net Total Return: RVEXLT

> Index Launch October 27, 2008

Base Value 1,000 on December 31, 2002

Index Calculation Every fifteen (15) seconds

Reconstitution Dates Every 3rd Friday of March, June, September and December

Rebalancing Dates Every 3rd Friday of March, June, September and December

> Index Rules Available at vettafi.com

Portfolio Characteristics

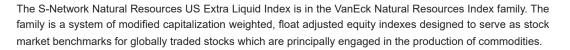
Number of Companies: 50

Company Size by Market Capitalization (millions):

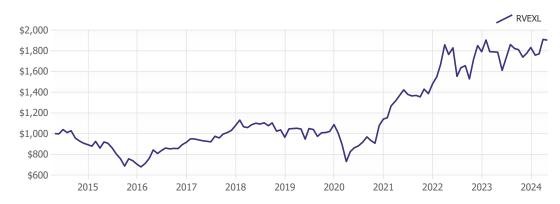
| Average: | \$65,272 |
|-----------|-----------|
| Median: | \$31,459 |
| Largest: | \$469,277 |
| Smallest: | \$10,098 |

Performance Data

| 3 Month: | 8.2% |
|---------------------|-------|
| 6 Month: | 9.4% |
| YTD: | 3.9% |
| 1 Year: | 6.5% |
| Annualized 3 Year: | 11.6% |
| Annualized 5 Year: | 12.7% |
| Annualized 10 Year: | 6.6% |
| Standard Deviation: | 20.1% |
| Sharpe Ratio: | 0.39 |
| | |



Performance of \$1,000 invested

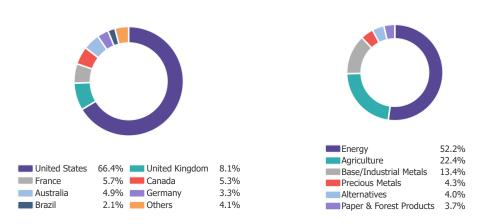


Top 10 Constituents

| Company Name | Sector | Ticker | Index Weight |
|--------------------------------|-------------|---------|-----------------|
| Shell PLC | Energy | SHEL LN | 8.1% |
| Exxon Mobil Corp. | Energy | XOM | 8.0% |
| Chevron Corp. | Energy | CVX | 7.8% |
| TotalEnergies SE | Energy | TTE FP | 5.7% |
| ConocoPhillips Co. | Energy | COP | 5.4% |
| Deere & Company | Agriculture | DE | 3.5% |
| Corteva Inc | Agriculture | CTVA | 3.2% |
| Southern Co. | Energy | SO | 2.9% |
| Archer-Daniels-Midland Company | Agriculture | ADM | 2.9% |
| EOG Resources Inc. | Energy | EOG | 2.8% |
| | | Total: | 50.3% |



Sector Weightings



VettaFi, a data, analytics, and thought leadership company, is transforming financial services from an industry to a community — one relationship at a time. In addition to providing interactive online tools and research, VettaFi offers asset managers an array of indexing and digital distribution solutions to innovate and scale their businesses. With billions in assets benchmarked to its indices - and more than 200 customers globally - asset managers look to VettaFi for benchmarks and best-in-class index solutions. VettaFi owns and administers S-Network Global indexes.

It is not possible to invest directly in an index. Index performance does not reflect the deduction of any fees or expenses. VettaFi does not sponsor, endorse, sell, or promote any investment product linked to or based on the S-Network Natural Resources US Extra Liquid Index. Performance is provided on a total-return basis. Correlation is based on monthly data over the trailing 120 month period. Percentage of positive months, standard deviation, value of \$1,000, and Sharpe ratio comparisons are based on monthly data over the trailing 120 month period. The S-Network Natural Resources US Extra Liquid Index is the exclusive property of VettaFi, which shall have no liability for any errors or omissions in calculating the Index.



ارد ما م در